



YARDAGE REQUIREMENTS

YARN: Fingering weight yarn (size 1, 4 ply, sock yarn) Approx 480 (620, 730, 890, 1090) (1315, 1515, 1640, 1775) m / 525 (620, 730, 890, 1090) (1315, 1515, 1640, 1775) yds in total divided into as many colours as desired.



THE FOLLOWING ARE THE FINISHED GARMENT MEASUREMENTS PER SIZE: 6-12 MONTHS (12-18 MONTHS, 2, 4, 6) (8, 10, 12, 14) YRS.

Chesti: 45.5 (51.5, 57, 63, 68.5) (74.5, 80, 85.5, 91.5) cm / 18 (20¹/₄, 22¹/₂, 24³/₄, 27) (29¹/₄, 31¹/₂, 33³/₄, 36) in Neck Circumference: 33 (36.5, 38.5, 41.5, 41.5) (45.5, 45.5, 47, 47) cm / 13 (14¹/₂, 15¹/₄, 16¹/₂, 16¹/₂) (18, 18, 18¹/₂, 18¹/₂) in

Upper Arm Circumference: $17 (20, 22, 22, 24) (25, 26, 27, 27.5) \text{ cm} / 6\frac{3}{4} (8, 8\frac{1}{2}, 9\frac{1}{2}) (9\frac{3}{4}, 10, 10\frac{1}{2}, 11) \text{ in Cuff: } 18.5 (19.5, 19.5, 20, 20) (21, 21.5, 22, 22) \text{ cm} / 7\frac{1}{2} (7\frac{3}{4}, 7\frac{3}{4}, 8, 8) (8\frac{1}{4}, 8\frac{1}{2}, 8\frac{3}{4}, 8\frac{3}{4}) \text{ in}$

Sleeve Length from underarm2: 17 (21, 23, 29, 31) (35, 37, 38, 39) cm $/6\frac{3}{4}$ (8 $\frac{1}{4}$, 9, 11 $\frac{1}{2}$, 12 $\frac{1}{4}$) (13 $\frac{3}{4}$, 14 $\frac{1}{2}$, 15, 15 $\frac{1}{2}$) in

Body Length from underarm2: 13.5 (14.5, 15.5, 17, 21) (25.5, 27.5, 27, 27) cm $/4\frac{1}{2}$ (5\frac{3}{4}, 6, 6\frac{3}{4}, 8\frac{1}{4}) (10, 11, 10\frac{1}{2}, 10\frac{3}{4}) in

1to be worn with 2 - 10 cm / 1 - 4 in of positive ease 2Adjustable to taste.

PATTERN OVERVIEW











and securit dis interaprete a more principles of the WE by also say the TLC of had, serviced tree and serving chain of interap flavors and senior contribution of in-mitting and the contribution of the college and the

Box 4 (RF); Chi, or in Not of and PM Not, "are in Select contain, and in marked in PM in Sect.

Indian markin, and is arounded by Pill an Book. At all and, and pill are book "man around, and the same of the are reserved." The pill arounded by the pill and arounded by the pill arounded by the other pill arounded by the other pill arounded by the other pill arounded by the pill

self.

If the shall and multi-invariant constant of the shall are shall as the shall are shall a shall are shall a shall are s

Man working such chart, record to the section successful time to complete the sale are record as All sizes Owage to misse indicated in the t.

If you are refer and all (), and interests.

Size is 2 into 30 years (All years); if you are record, this or early is not around, this or early is not record.

[10] Interest around, this or early is not record. Inc Found 1 This record in the first in go around the whole such. Block in the "steps" formed by the object rises as a second of. The state of the s

See to provide (1 feet) will (provide) the see of th

O.

of participation of Grand States Bottom Bibbing

READING MOSAIC CROCHET CHARTS

All charts are secretar in recent on they are used from right to hell and feature up:
 Each line of the chart will be worked with a single release, otherwaring orders on avery recent. The other the work neared is and intended on the contents that the right of the and line. Do


no month and the problem of the second of t


The risk such (iii. 10 will b Work Milling or for Body starting with lets the Rosert armed


FROM THE DESIGNER



O.















TESTERS

GIOVANNA ZOFIA

INSTA: @CROCHETQUEENING

RAVELRY: ANCLOTE3

Size 6 - 12 mo Knit Picks Stroll Tweed Fingering Weight, various colorways





MODS

None.

COMMENTS

Pick a color family, or use scraps in wild combinations—this jumper looks incredible any way you put it together!



SONJA KILPATRICK

INSTA: @HOOK.AND.CLAWS RAVELRY: HOOKNCLAWS

Size 6 - 12 mo 4ply cotton/some 5 ply wool (green) by Bendigo Woollen Mills, 670m/200g own

MODS

made cuffs shorter than pattern approx 2cm (ch6). body I did chart 2, 6, 7 and sleeves finished with chart 11 before hem/cuff ribbing

COMMENTS

perfect to mix match colours, using your stash and playing around with the charts - don't necessary have to go around in order:



KIRSTY CEUPPENS

INSTA: @KIRSTY CEUPPENS RAVELRY: CAOCHAN_CRAFTS

Size 12 - 18 mo All 4 ply scraps from stash. Mostly wool some alpaca and some acrylic blend





MODS

Did single crochet ribbed cuffs on bottom and sleeves

COMMENTS

Perfectly written pattern which makes mosaic crochet easy. Such a good pattern for using up yarn scraps!



SARAH BATTYE

INSTA: BATTYESARAH RAVELRY: SARAHBATTYE

Size 12-18 mo
all 4ply scraps- cascade yarns in purple
(cant find the exact colour
way!)malabrigo mechita in illusion,
stylecraft special in lipstick, superwash
merino (hand dyed, yellow and brown),
fyberspates coopknits socks yeah in
ammolite, skein Queen in dodo feathers,
get knitfaced in co in industrial sunset

MODS

none.

COMMENTS

such a gorgeous and well written pattern. I'd never done mosaic crochet, and was pleasantly surprised with how easy it is! I can't wait to make one in my size




ISABEL ÁLVAREZ

INSTA: LAUTRECROCHET RAVELRY: LAUTRECROCHET

Size 2 yo Fingering and sport weight leftover yarns from Rosas_crafts and Katia. Different colors.





MODS

I did sleeves longer than pattern, approx. 2cm (finishing them with the neckline second chart).

COMMENTS

If you would like doing something amazing whit your leftover yarns, take them, select a color palette that you like, follow this pattern and... this beauty comes out!

AISHWARYA

INSTA: CURLYCROCHET95 RAVELRY: BYSANIAISHWARYA

Size 2 yrs yarnamour merchandise fingering weight cotton, multi colour from her mini skeins





MODS

i have increased body length, as my niece is tall and she is growing, i added few extra charts, and opted for short sleeves as summer

COMMENTS

I love mosaic crochet and this jumper has been perfect learning for me.
Thecharts are so helpful and Sandra has explained it beautifully. Now i can confidently do mosaic crochet projects I guess, hopefully next time (winter season) i can make full sleeves too.



LAURA PERACCHIO

INSTA: PROFPERACCHIO RAVELRY: LPERACCH

Size 4 yrs

Fingering and sport weight scraps from Purl Soho, Lola Bean, and a Rainbow mini-skein set of soft sock from Julie's Yarn Boutique.

MODS

I used the same color for the contrast throughout the pattern

COMMENTS

Fun pattern that allows the maker to be creative with color. Don't let the charts intimidate you: The patterns repeat.

After you look at the chart for each section, imagine what the pattern will look like in your crocheted piece. Then, you can read your work, the crocheted piece, instead of just looking at the chart.






MAUD BOERAKKER

INSTA: GODSCRIMINEELTJE
RAVELRY: GODSCRIMINEELTJE

Size 4 yo black elephant 'blame fawkes' and a sockyarn advent mini from CreaLien Designs



MODS

short sleeves (just ribbing after splitting for the sleeves. and at Chart 1 pattern 4 I added 2 rows for more yoke depth.

COURTNEY BATCHELDER

INSTA: THE_HAPPY_PEAPOD RAVELRY: THEHAPPYPEAPOD

Size 6 yrs All wool scraps, fingering weight. All wool scraps, fingering weight.





MODS

None

COMMENTS

This is a great project to use up your leftover scrap yarn and create something fun and beautiful with it! My daughter, Sunny, absolutely loves her new sweater. She has worn and skeet in it for the last 2 days! Sandra created a gorgeous design and a well thought out pattern, as usual. I highly recommend this one!



SAM WADLINGTON

INSTA: SJWADLINGTON RAVELRY: SJWADLINGTON


Size 8 yo Fingering minis and scraps from Solstice Fiber Studio, Sewrella Yarn, Emma's Yarn and Cosy Posy Yarn Co.

MODS

i did 3/4 length sleeves

COMMENTS

Super fun pattern that never gets boring! It is so fun to watch each mosaic section take shape and is easier than it looks. I can't wait to make one for myself!





CECILIA GONZÁLEZ

INSTA: @MIMICHITEJIDOS

RAVELRY: CECIML

Size 10 yo Nevada by Lho (mix of merino wool and acrylic)

MODS

I used copper to create contrast in all the rounds throughout the design.

COMMENTS

It's entertaining and comfy. It's the perfect project to use all your leftover yarn you have and to play with colours and your imagination. The charts are very clear and the videos are really helpful to learn the technique.



ESRAA RIYAD

INSTA: @ESRAARIYAD.DESIGNS

RAVELRY: ESRAARIYAD

Size 12 yrs Alize Cotton Gold (#2 Sport weight).





MODS

None

COMMENTS

You will never imagine how easy the mosaic crochet is until you try it, go with the flow/ the chart;) and you will find a wonderfully artistic design in the end only consisting of sc & dc. The suggested sizes in the pattern are very accurate, follow your child's measurements, not the age, and you will find the sizes are very accurate and perfectly fit.


OLIVIA LACASSE

INSTA: @PRETTYYARNCUTE RAVELRY: PRETTYYARNCUTE

Size 14 yrs

Berroco Comfort DK - Color 2753 (blue); Berroco Comfort DK - Color 2733 (teal); Premier Serenity Pink Suger; Berroco Comfort DK - color 2740 (lime green); Patons Kroy Sock FX; Yarn Bee Soft & Sleek DK - blue.





MODS

Per teenager's request, I made this as a crop top. The body is essentially 2 inches shorter than the pattern specifies.

COMMENTS

The details in this pattern are unmatched - and surprisingly easy. As a newbie to mosaic crochet, Sandra's pattern and corresponding tutorials made it simple to create a stunning garment that feels like a piece of artwork. I will absolutely be making one for myself as well.